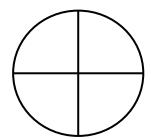


WORKSHEET#4

Shade the parts of the figure to match the fraction.

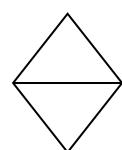
1.






<mark>2.</mark>





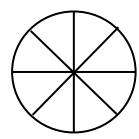
<mark>3</mark>.





4





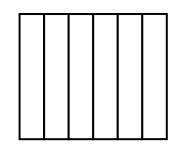
<mark>5.</mark>

	2	
•	3	




<mark>6.</mark>

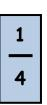


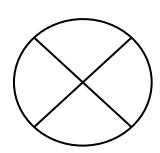


<mark>7.</mark>



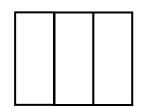
8.





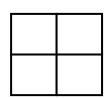
<mark>9.</mark>





<mark>10.</mark>







ANSWERS

WORKSHEET#4

- 1) shade any 2 parts of the figure out of 4
- 2) shade any 1 part of the figure out of 2
- 3) shade any 7 parts of the figure out of 16
- 4) shade any 3 parts of the figure out of 8
- 5) shade any 2 parts of the figure out of 3
- 6) shade any 4 parts of the figure out of 6
- 7) shade any 2 part of the figure out of 2(full figure)
- 8) shade any 1 parts of the figure out of 4
- 9) shade any 2 parts of the figure out of 3
- 10) shade any 3 parts of the figure out of 4