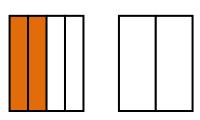


WORKSHEET#8

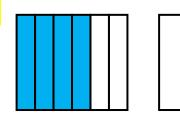
Color each shape to show an equivalent fraction. Write the fractions below the shapes.

1.

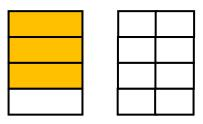


____ = ____

2.

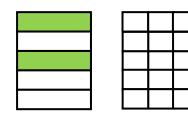


3.



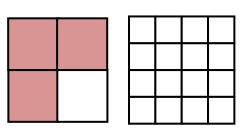
___ = ___

<mark>4.</mark>



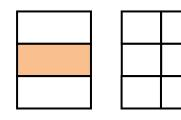
____ = ___

<mark>5.</mark>



___ = ___

6.



____ = ____



ANSWERS

WORKSHEET#8

- 1) 2/4 = 1/2 (color any 1 part of the figure out of 2)
- 2) 4/6 = 2/3 (color any 2 parts of the figure out of 3)
- 3) 3/4 = 6/8 (color any 6 parts of the figure out of 8)
- 4) 2/5 = 6/15 (color any 6 parts of the figure out of 15)
- 5) 3/4 = 12/16 (color any 12 parts of the figure out of 16)
- 6) 1/3 = 2/6 (color any 2 parts of the figure out of 6)